

St. Elizabeth Shelters ANNUAL REPORT

202



Dinner at the Men's Emergency Shelter

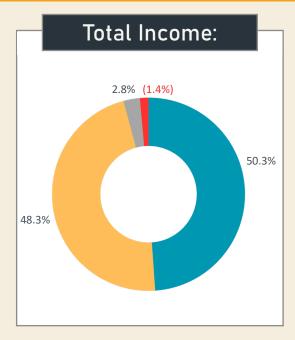
January - December	People Served	Bed Nights	Meals	Case Management Units	Placed in Housing*
Men's Emergency Shelter	153	9,125	20,490	624	45/138 (33%)
Casa Familia (women and families)	126	5,815	13,254	2,796	71/107 (66%)
Casa Cerrillos (adults w/ disabilities)	39	10,324	7,447	5,508	4/7 (57%)
Sonrisa Family Program	38	9,730	-	992	9/9 (100%)
Santa Fe Suites (recently homeless and lower-income)	162	35,158	-	4,282	9/22 (41%)
Homeless Legal Clinic	71	-	-	112	-
Outreach Programs ¹	1,000	-	12,512	262	-
Total:	1,589	70,152	53,703	14,576	138/283 (49%)

 $^{1\,}Approximate\ number\ of\ non-residential\ clients\ served\ through\ referrals\ and\ disbursements\ of\ clothing,\ food,\ blankets,\ hygiene\ supplies,\ mail,\ etc.$

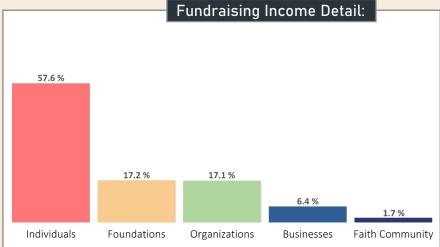
^{*} Percentage of people leaving each program during the year who moved into housing

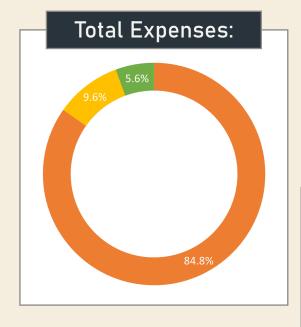
2022

Income & Expenses ANNUAL REPORT



Fundraising		\$1,526,845
Government		\$1,465,250
Rental		\$85,895
Investment / Other		(\$44,839)
	Total:	\$3,033,151





Program Services		\$2,458,557	
Administration		\$278,588	
Fundraising		\$162,612	
	Total:	\$2,899,757	

